

# 2022-2023

CROWLEY INDEPENDENT SCHOOL DISTRICT



# **Summer Creek Middle School Quality Report** Comprehensive Accountability System

Metrics that Matter to our Community



### 2022-2023 **ACADEMICS**

**8TH GRADE ALGEBRA I** 

Meets Masters **Approaches** 95% 35% 62%

8TH GRADE MATH (Board Goal)

Approaches Meets Masters 56% 5% 22%

**8TH GRADE READING** 

Approaches Meets Masters

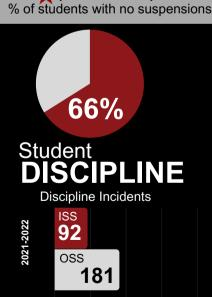
47% 20% 78%

TEA Rating: TBD Baseline Year 2023

# Positive Student **BEHAVIOR**







ISS

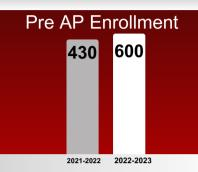
oss

294

In-school suspension Out-of-school suspension

437





## **TEACHER** Information





**67 TEACHERS ON CAMPUS** 

#### STUDENT SUPPORTS



| SEL Specialists  | $\checkmark$ |
|------------------|--------------|
| Interventionists | $\checkmark$ |

**AFTER SCHOOL PROGRAMS** 

| 21st Century | <b>√</b> |
|--------------|----------|
| Tutorials    | <b>✓</b> |



**Attendance** 

91.83%

2021-2022 2022-2023

91.57%

Parent and Student **ENGAGEMENT OPPORTUNITIES** PARENT INVOLVEMENT (2)

STUDENT CLUBS

Leadership

- Fine Arts
- Cheer Junior Cadet Corp
- Student Counci **Intramural Sports Junior National Honor Society**

#### Campus COMMUNICATION





**6** 







# 2022-2023

CROWLEY INDEPENDENT SCHOOL DISTRICT

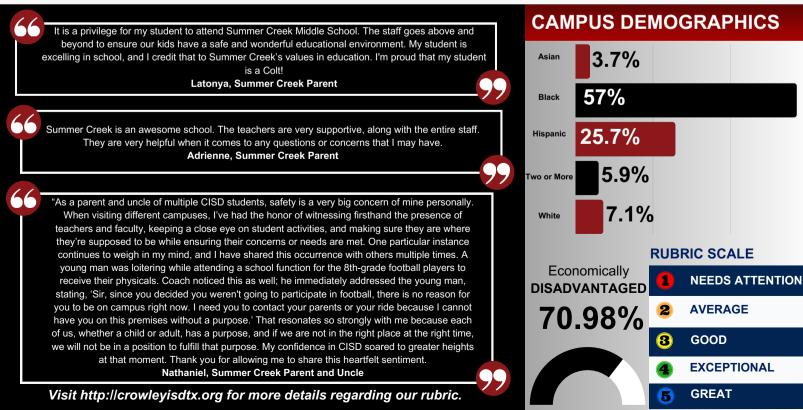


# Summer Creek Middle School Quality Report Comprehensive Accountability System



## **Crowley ISD School Board**

Our aspiration in Crowley ISD is to ensure that all students have access to a GREAT SCHOOL and are provided excellent educational experiences so that they achieve their full potential. When our students graduate from Crowley ISD, they will leave with more than a diploma. They will leave with choices and opportunities. We designed this School Quality Report (SQR) to highlight metrics that matter and to share with our community the areas of progress, the areas of opportunity, and the comprehensive quality of each school in Crowley ISD. This SQR is our effort to increase transparency by synthesizing the quantitative metrics with qualitative parent voices to provide a complete assessment of school quality.



# SCHOOL ENVIRONMENT

# 立て三

# **GRADED ON 2022-2023 DATA**

CROWLEY INDEPENDENT SCHOOL DISTRICT

# **Crowley ISD Quality Report**

Comprehensive Accountability System Rubric

Metrics that Matter to our Community

#### **RUBRIC SCALE**

- **NEEDS ATTENTION**
- **AVERAGE**
- GOOD
- **EXCEPTIONAL**
- **GREAT**

#### **DISTRICT ASSIGNED SCHOOL QUALITY RATING**

- F
- **2** D

- **6** A

#### POSITIVE STUDENT BEHAVIOR

#### **ELEMENTARY**

- 1 85 or less
- **2** 86-89
- **3** 90-91
- 92-94
- **6** 95 or greater

#### **SECONDARY**

- 69%
- **2** 70-73%
- **3** 74-84%
- **4** 85-91%
- 5 92% or greater

#### FINANCE FUND BALANCE

- Less than 9%
- 2 10-14%
- **3** 14-17%
- **4** 18-19%
- **5** 20%

#### **TEACHER INFORMATION**

Total # of 5 plus year teachers divided by the total # of teachers to get the percentage

- 10-19%
- **20-38%**
- <del>3</del>39-48%
- **4** 59-49%
- 60% or greater

#### STUDENT SUPPORTS

#### **ELEMENTARY**

- **1** 1 out of 6
- 2 out of 6
- 3 out of 6
- 4 out of 6
- **5** 5 out of 6

#### **SECONDARY**

- 2 or less
- 3 out of 6
- **5** 4 out of 5

#### PARENT AND STUDENT ENGAGEMENT OPPORTUNITIES

#### Parent Involvement

- 1) 0
- 5 2 or more
- **2** 1

#### Student Clubs

0

1

- 🕟 5 or more
- **3** 3-4

#### **GRADUATION RATE**

- 89% or less
- 2 89-90%
- 90-92%
- 93-94%
- 95% or greater

#### College, Career and Military Readiness (CCMR)

- 60-70%
- 71-80%
- **81-90%**
- **4** 91-94%
- 95% or greater

#### ATTENDANCE PERCENTAGE

#### **ELEMENTARY**

- 85% or less
- 2 86-89%
- **90-92%**
- **93-94%**
- **95%** or greater

#### **SECONDARY**

- 69%
- 70-73%
- 74-84%
- 85-91%
- 92% or greater

#### REFER TO SECONDARY **RATINGS FOR DISTRICT**

Visit http://crowleyisdtx.org for more details